### **ATTACHMENT 10**



# 167-169 BANK Street, east Victoria park

**Economic Benefit Study** 

DEPARTMENT OF PLANNING, LANDS<br/>AND HERITAGEDATEFILE07-Dec-2023SDAU-057-21TOWN OF VICTORIA PARK<br/>Received: 15/02/2024

Prepared for Goldblaze Nominees November 2023

### CONTENTS

Key Findings	3
Report Purpose & Proposed Development	4
Construction Phase Benefits	5
Ongoing Employment Benefits	6
Other Benefits of Development	7
Additional Project Value	12
Methodology, Definitions & Assumptions	13

### **KEY FINDINGS**

The proposed mixed use development at Lots 2 & 3 (Nos. 167 & 169) Bank Street, East Victoria Park is anticipated to provide new retail offerings alongside residential apartments.

The project will provide 85 residential apartments and 94.5 sq.m of retail floorspace across the development.

Construction of the entire development will support a total of 90 FTE direct & indirect jobs during construction of the development, with many accruing locally. This equates to approximately \$34 million in total value added to the WA economy.

Once construction is completed and during the operational phase, the project is expected to support 5 ongoing jobs (directly and indirectly). There will be an estimated \$0.5 M per annum direct and indirect value-added contributions generated from the daily operation and management of the project to the Western Australian economy.

The project is within The Oats Street Station Precinct which has been identified in State and Local Government planning frameworks as having the potential for greater development. The 85 apartments is below the average number of apartments in larger scale new apartment buildings (buildings of 25 or more apartments) and will add needed supply to a recognised growth precinct. The 136 estimated residents of the proposed development equates to a very small proportion of the Town of Victoria Park's forecast population growth.

### CONSTRUCTION PHASE BENEFITS





\$29.5 M **Total development** cost (inc. GST) for all components

90



**Total FTE** construction jobs supported (directly and indirectly)

S34 M



Total value added in the WA economy over the construction phase

#### **ONGOING EMPLOYMENT &** ECONOMIC BENEFITS



5



**Ongoing jobs** supported per annum (directly and indirectly)

### \$0.5 M

Value added in the WA economy per annum attributable to operations on-site



\$5.2 M Total Estimated Resident Retail Expenditure



~ 136

New Residents

Note: Ongoing employment figures presented are the gross number of jobs supported by the development (i.e. not net of existing use on the subject site).



#### **Report Purpose**

Urbis has been engaged by Goldblaze Nominees to conduct an independent Economic Benefit Report for the proposed development at 167 & 169 Bank Street in East Victoria Park.

This analysis supplements Urbis' in-house knowledge with data from the REMPLAN modelling tool to quantify the potential employment and economic benefits likely to be generated by the development. These benefits will accrue during both the construction phase and on an ongoing operational basis. The methodology is explained further later in this report.

Potential employment and economic benefits are presented for each individual component of development, as well as aggregated contributions generated from the entire project at the completion of the construction phase for the entire development.

#### **Proposed Development**

According to information received from Goldblaze Nominees, the proposed development is anticipated to see the delivery of the following uses:

- 23 one-bedroom apartments and 62 two-bedroom apartments, and
- 94.5 sq.m of retail floorspace.

These components will be developed across an anticipated total **construction timeframe of 24 months.** 

#### Assumptions OF VICTORIA PARK Received: 15/02/2024

Urbis has been provided with construction costs and timing by Goldblaze Nominees:

- The construction cost is estimated to be around \$24.6 million (inc GST).
- There is an additional cost of approximately \$4.9 million (inc GST) in interest, contingency allowances and consultant-related costs.

### **CONSTRUCTION PHASE BENEFITS**

TOWN OF VICTORIA PARK Received: 15/02/2024



The proposed development is estimated to have a total construction cost of around \$24.6 million (inc GST) with an additional cost of approximately \$4.9 million (inc GST) in interest, contingency allowances and consultant related costs over an assumed construction timeframe of 24 months. This results in an annualised cost of around \$14.7 million inclusive of GST during the construction phase.

On average, **45 FTE direct & indirect** construction jobs are likely to be created for the State on an annualised basis during construction of the development (totalling **90 FTE construction job years, directly & indirectly** over the development timeframe), with many accruing locally.

Total direct and indirect Gross Value-Added to the State economy is estimated at **\$17 million per annum** over the construction period of the development in constant 2023 dollars. Annual Average full-time equivalent jobs supported





Avg. direct FTE jobs per year during construction

Avg. indirect FTE jobs per year during construction

Annual Gross value added to the State economy

\$12.4 N DIRECT GVA\*



Avg. annual direct GVA to the State economy

Avg. annual indirect GVA to the State economy

\* FTE = Full-Time Equivalent, GVA = Gross Value Added, Indirect benefits refer to Supply Chain effects, but not Consumption Effects. See Definitions in the Appendix for more information. Source: REMPLAN: Goldblaze Nominees; Urbis

### **ONGOING EMPLOYMENT & ECONOMIC BENEFITS**

TOWN OF VICTORIA PARK Received: 15/02/2024



Upon completion, the proposed development will support around **four direct jobs** (full-time, part-time and casual) across the F&B space. The figures presented are the gross number of jobs supported by the development (i.e. not net of existing use on the subject site).

The jobs supported by the proposed development will be ongoing over the life of the asset with that activity in turn creating permanent jobs elsewhere through the economy.

The direct jobs are estimated to induce a further **1** additional indirect job within Western Australia as a result of flow-on effects.

There will be an estimated **\$0.5** M per annum in direct and indirect GVA contribution generated from the daily operation and management of the development to the WA economy.

\* GVA = Gross Value Added, Indirect benefits refer to Supply Chain effects, but not Consumption Effects. See Definitions in the Appendix for more information.

Note: Ongoing jobs may not be new to the state economy as there may be some transfer from other locations. However in the absence of the proposed investment, they would unlikely be provided elsewhere in the short-term, and in that respect are considered additional.

Source: REMPLAN; Goldblaze Nominees; Urbis

#### Total on-going jobs supported by on-site operations





Total direct jobs on an ongoing basis at capacity

Total indirect jobs supported by on-site employment

#### Gross value added to the State economy



SO.1 M INDIRECT GVA\*

Avg. annual direct GVA to the State economy

Avg. annual indirect GVA to the State economy

### **OTHER BENEFITS OF DEVELOPMENT**

TOWN OF VICTORIA PARK Received: 15/02/2024

#### **Revenue Generated by Development**

The proposed development mix of the 85 apartments is estimated to support a resident population of ~136 people. This is based on 23 one bedroom apartments and 62 two bedroom apartments.

A diverse population is expected to be supported by the delivery of dwellings with varying facilities / amenities, dwelling characteristics and price points.

These additional residents are anticipated to add an additional \$5.2 million of retail expenditure to the area after completion of the development, which is expected to continue on an annual basis going forward. These new residents will support the revitalization of the Oats Street Station Precinct.





New Residents

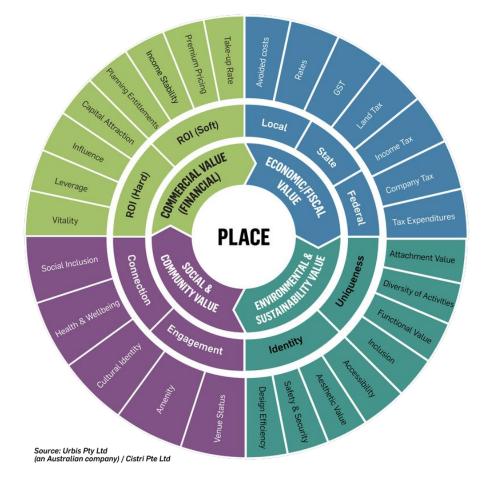
Estimated Total Retail Expenditure Generated by New Residents

Source: MarketInfo spending profile for Town of Victoria Park; REMPLAN; Urbis

### **ADDITIONAL PROJECT VALUE**

#### Value of Place Framework

Using the Urbis Value of Place Wheel Framework, we have considered other benefits that have been highlighted on the right.



6/12/2023

#### **Other Benefits**

TOWN OF VICTORIA PARK Received: 15/02/2024

Beyond the quantification of economic contributions already identified, the proposed investment also presents broader benefits to the local area, including, but not limited to:

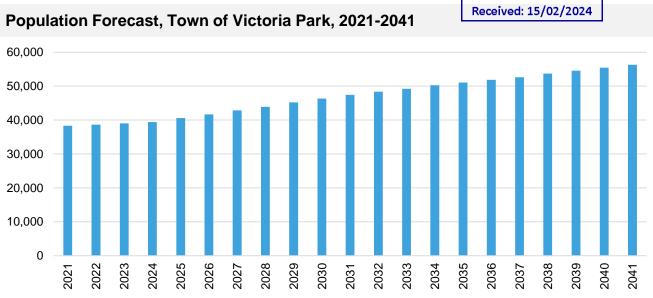
- Bringing additional residents to the area to support the existing retailers and activate the area;
- Supporting additional visitation to East Victoria Park and supporting the existing businesses in the area;
- Provide additional housing diversity to East Victoria Park in close proximity to public transport and the redevelopment of Oats Street station;
- Attract further investment to the Oat Street precinct and support revitalisation of the area;
- Bring a new food and beverage space to East Victoria Park.
- Provide additional rates and taxes to federal, state and local government from new residents and workers in the development and;

### **FORECAST POPULATION GROWTH**

Population forecasts prepared by forecast.id estimate population growth of 17,995 people, or 47%, in the Town of Victoria Park over the two decades to 2041. This equates to an annual population growth of 1.9% or an average of approximately 900 additional residents per annum. The 136 estimated residents of the proposed development equates to a fraction of the Town's forecast population growth over the period, at 0.8%. The proposed development is estimated to deliver just 15% of a single year's forecast growth over the same period.

The forecast.id East Victoria Park – Kensington Small Area forecast shows an expected population growth of 13.87% within the precinct where the development is proposed.

Importantly, these forecasts were prepared by forecast.id in March 2023, and therefore do not account for population growth that may occur as a result of the Oats Street Station Precinct Plan. The Oats Street Station Precinct Plan is currently in development, with early work presented for public comment proposing two growth scenarios (\*see source).



TOWN OF VICTORIA PARK

Source: forecast.id

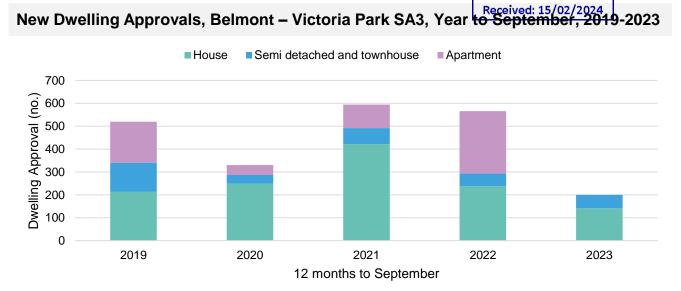
### HISTORICAL DWELLING APPROVALS

The area where the proposed development is located has seen moderate levels of new dwelling supply (as measured by dwelling approvals) over the past four years.

ABS data shows that significant levels of new dwellings have been approved in the region over the past five years, 27% being apartments. Dwelling approvals peaked at 595 in the 12 months to September 2021.

Within this setting, the proposed development's 85 dwellings do not translate to an unusually large increase in supply for the area. Additionally, increasing the supply of new apartments in the well-connected precinct will improve housing diversity in the area.

These figures relate to the Belmont – Victoria Park SA3, which is a Statistical Area has defined by the ABS.



TOWN OF VICTORIA PARK

Source: ABS

### **MARKET CONTEXT MAP AND ESSENTIALS METHODOLOGY**

#### **Key Insights**

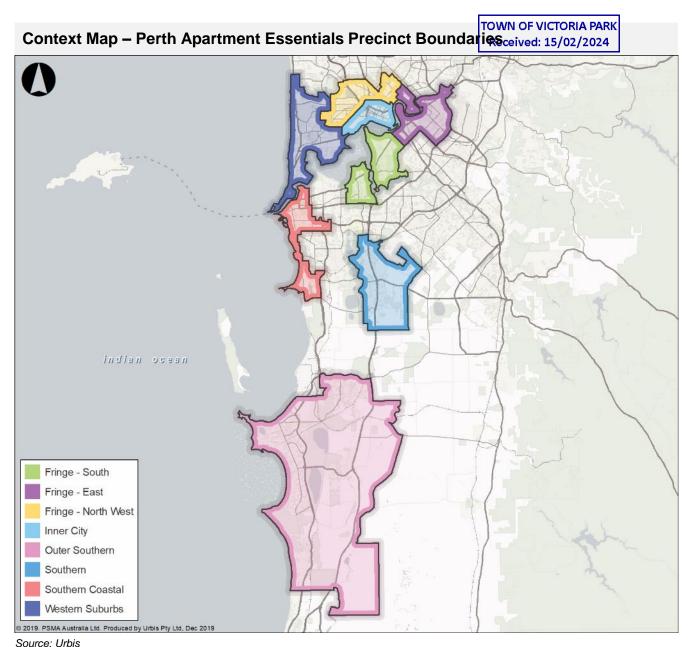
The Urbis Perth Apartment Essentials survey covers 110 active apartment projects (projects that have launched through to completion but not sold out). Sales volumes are based on surveyed projects. Projects (with 25 or more apartments) that are not surveyed are monitored but sales and remaining apartments in buildings still in pre-sales are not captured.

Essentials focuses only on sales by developers not re-sales of apartments. The aim is to monitor market activity at any point in time. Hence where apartments are sold off the plan but do not settle and are then sold on completion both sales will be recorded.

In addition, projects that are in the development application and approval stage are also monitored. This provides comprehensive data and analysis of apartment market dynamics, including the development supply pipeline, apartment demand, and take up rates.

In Perth, the survey covers projects across the metropolitan area which includes Inner City, Fringe East, Fringe North West, Fringe South, Southern Coastal, Western Suburbs, Southern, Outer Southern and Other areas.

The "Other" Precinct includes the remainder of suburbs within the Perth Metropolitan region.



### **APARTMENT SUPPLY**

Data from Urbis' Perth Apartment Essentials highlights recent activity in the apartment market surrounding the proposed development.

Historical apartment approvals in the Fringe South and Fringe East precincts have remained consistently above 400 dwellings approved per annum since 2015. This demonstrates the level of supply in the area from multiple projects, and the fact that the proposed 85 dwelling development represents a modest addition to this pipeline.

Further, the proposed number of dwellings on Bank Street is smaller than the average number of dwellings per project for active developments across Perth. at 94.

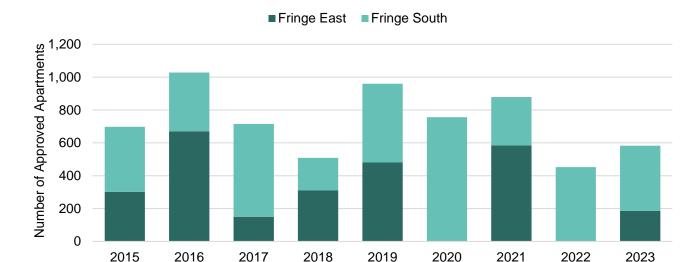
As well as approvals, there have been substantial numbers of apartments completed in the past five years, with a strong pipeline to 2025. An additional 85 dwellings at the proposed development is less than 10% of the active projects with expected completion in 2024 within the Fringe South and Fringe East precincts.

**Average Number of Apartments for Active Perth Developments\*** 

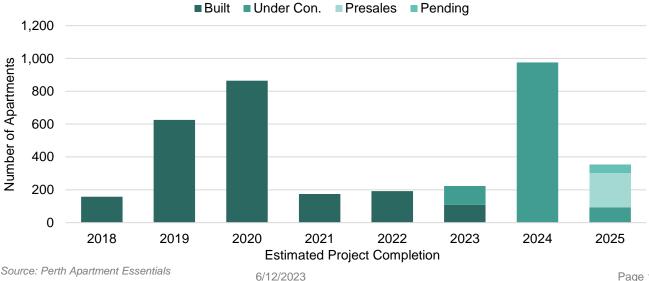
**94** 

\*For Essentials surveyed active projects with at least 25 units

Economic Benefit Assessment - East Victoria Park



#### No. Completed Apartments by Stage Over Time, Fringe South and Fringe East



Received: 15/02/2024 Historical Apartment Approvals By Year, Fringe South and Fringe East

TOWN OF VICTORIA PARK

TOWN OF VICTORIA PARK Received: 15/02/2024

## METHODOLOGY, DEFINITIONS & ASSUMPTIONS

### **DEFINITIONS & ASSUMPTIONS**

#### Definitions

**Construction cost** is the estimated investment value for the project over the anticipated delivery period, measured in constant 2023 dollar (i.e. excluding inflation) including GST.

**Gross Value Added** or **GVA** is a measure of the value of goods and services produced in an area, industry or sector of an economy during a certain period of time. In this case, GVA represents the total economic contribution of the investment in the project. GVA is measured in constant 2023 dollar (i.e. excluding inflation) including GST.

**Construction job years** is a measurement of the volume of output required to support a construction job for a 12 month period.

Data Sources	Тур
Costs and Timeframes – Rowe Group 9/11/2023 and 17/11/2023	Cor
Plans – Ryan Tsen Architects 09/11/2023	

#### **Assumptions**

Average workspace ratios for this analysis have been taken trom the results of the Perth Land Use and Employment Survey published in 2017. The relevant ratios used for this analysis by each component are the WASLUC and PLUC Codes as per the following:

Component	Ratio	PLUC Code / WASLUC Code
F&B	21.9	Retail Trade – Eating and Drinking

The number of separate house residents has been determined by number of people per separate house by bedroom type, based on the ABS 2021 Census across the Greater Perth region in four- to eight-storey apartment buildings. We have assumed a ratio of 1.7 for a two bedroom apartment.

Urbis has assumed use of commercial floorspace based on the size of tenancies. The table below outlines the assumed use per tenancy.

Туре	Assumed Land Use	Floorspace (sq.m)
Commercial	F&B	94.5
Total Commercial Space		94.5

### **METHODOLOGY**

#### The REMPLAN Methodology

Analysis presented here uses REMPLAN economic modelling to assess current and potential economic impacts. REMPLAN provides a modelling tool that is accepted and used by various government bodies in Australia. It uses an Input-Output model that captures inter-industry relationships within an economy, based on the ABS 2020/21 National Input Output Tables (I/O Tables). It can assess the area-specific direct and flow-on implications across industry sectors in terms of employment, wages and salaries, output and value-added, allowing for analysis of impacts at the State of Western Australia level.

Key points regarding the workings or terminology of the model are as follows:

- REMPLAN uses either the value of investment or employment generation as the primary input. For this analysis, the value of total upfront investment has been used as the key input to assess the benefits of the construction phase.
- Outputs from the model include employment generated through the project and economic Gross Value Added (GVA) at the State level.
- Outputs from the model include employment generated through the project at both the local and the state level.
- Employment generated is calculated over the life of the construction phase; or in terms of the on-going operations, total on-going jobs generated.
- Both the direct and indirect employment are modelled:
  - Direct refers to the effect felt within the industry as a result of the investment. For example, the construction phase will directly result in the creation of construction jobs.
  - *Indirect* effects are those felt within industries that supply goods to the industries directly affected.
- It should be noted that the results presented in this report are estimates only based on the existing state of economic activity in the area. Due to the static nature of input-output modelling, they have the potential to overstate the actual effects. The approach Urbis adopts in accounting for this is presented adjacent. Nonetheless, the analysis still reflects the fact that employment growth will be positive for the State and the local area.
- Urbis consider that in the absence of the investment package it is unlikely that similar projects would be undertaken within the same period, and therefore the investments can be considered *additional*.

### Reporting of Impact Modelling Results Received: 15/02/2024

Urbis have adopted a conservative approach to estimating and reporting economic and employment benefits using the REMPLAN modelling tool so as to not overstate the likely effects. Key areas where Urbis' approach is designed to not overstate the effects include:

TOWN OF VICTORIA PARK

- While REMPLAN defines the supply chain linkages between local industries and allows the assessment of multiplier effects as a result of a direct input into an industry, the nature of the ABS I/O Tables and indeed the set-up of the model suggests there is likely some double-counting therefore overstatement of the flow-on effects.
- More specifically, REMPLAN defines 'Indirect Effect' as consisting of both the 'Supply-chain Effect' and 'Consumption Effect'. However, Urbis believe that the consumption effect (i.e. workers with more income spend elsewhere in the economy) has already been counted to an extent as part of the supply-chain effect in the modelling process and is a more tenuous link to the direct effects. As such, Urbis have only excluded consumption effect from benefit reporting and consider supply-chain effect as the only indirect effect generated from the direct input.
- Construction-related jobs are reported as FTE jobs for the period of one year, rather than the number of workers who might work on a site over the construction period which building contractors might report. For example, a project might have 200 workers on-site over the course of a two-year construction, but that may only equate to say 50 FTE jobs per year. Each trade is not onsite for the whole time (e.g. plumbers, joiners, painters etc. all come on site at different stages). Therefore, FTE for one year accounts for the total hours required by workers over the year and avoids the potential to overstate or misinterpret job figures that relate to part time workers. It also allows for direct comparison of jobs with different construction.
- Wherever applicable, Urbis have chosen to report Gross Value Added (GVA) rather than 'Output' as the economic benefit of a certain development project or activity, as it is considered a more accurate, albeit conservative, estimate of benefit which excludes items such as tax and subsidies which are included in 'Output'.

### DATA TABLES – TOTAL DEVELOPMENT

Construction Phase – p.a. TOWN OF VICTORIA PARK   Received: 15/02/2024			
Impact Summary	Direct Effect	Supply-Chain Effect	Total Effect
Output (\$M)	\$14.73	\$12.21	\$26.94
Employment (FTE Jobs)	18	27	45
Wages and Salaries (\$M)	\$1.75	\$2.60	\$4.35
Value-added (\$M)	\$12.40	\$4.63	\$17.03

Ongoing Employment – p.a.			
Impact Summary	Direct Effect	Supply-Chain Effect	Total Effect
Output (\$M)	\$0.63	\$0.29	\$0.92
Employment (Jobs)	4	1	5
Wages and Salaries (\$M)	\$0.23	\$0.07	\$0.30
Value-added (\$M)	\$0.37	\$0.13	\$0.50

\* FTE = Full-Time Equivalent, GVA = Gross Value Added, Indirect benefits refer to Supply Chain effects, but not Consumption Effects. See Definitions in the Appendix for more information. Source: REMPLAN; Goldblaze Nominees; Urbis

### COVID-19 AND THE POTENTIAL IMPACT ON DATA INFORMATION

The data and information that informs and supports our opinions, estimates, surveys, forecasts, projections, conclusion, judgments, assumptions and recommendations contained in this report (Report Content) are predominantly generated over long periods, and is reflective of the circumstances applying in the past. Significant economic, health and other local and world events can, however, take a period of time for the market to absorb and to be reflected in such data and information. In many instances a change in market thinking and actual market conditions as at the date of this report may not be reflected in the data and information used to support the Report Content.

The recent international outbreak of the Novel Coronavirus (COVID-19), which the World Health Organisation declared a global health emergency in January 2020 and pandemic on 11 March 2020, has and continues to cause considerable business uncertainty which in turn materially impacts market conditions and the Australian and world economies more broadly.

The uncertainty has and is continuing to impact the Australian real estate market and business operations. The full extent of the impact on the real estate market and more broadly on the Australian economy and how long that impact will last is not known and it is not possible to accurately and definitively predict. Some business sectors, such as the retail, hotel and tourism sectors, have reported material impacts on trading performance. For example, Shopping Centre operators are reporting material reductions in foot traffic numbers, particularly in centres that ordinarily experience a high proportion of international visitors.

The data and information that informs and supports the Report Content is current as at the date of this report and (unless otherwise specifically stated in the Report) does not necessarily reflect the full impact of the COVID-19 Outbreak on the Australian economy,

the asset(s) and any associated business operations to which the report relates. It is not possible to ascertain with certainty at this time how the market and the Australian ECONDART HOTE BIO BOOK will respond to this unprecedented a level and the various programs and initiatives governments have adopted in attempting to address its impact. It is possible that the market conditions applying to the asset(s) and any associated business operations to which the report relates and the business sector to which they belong has been, and may be further, materially impacted by the COVID-19 Outbreak within a short space of time and that it will have a longer lasting impact than we have assumed. Clearly, the COVID-19 Outbreak is an important risk factor you must carefully consider when relying on the report and the Report Content.

Where we have sought to address the impact of the COVID-19 Outbreak in the Report, we have had to make estimates, assumptions, conclusions and judgements that (unless otherwise specifically stated in the Report) are not directly supported by available and reliable data and information. Any Report Content addressing the impact of the COVID-19 Outbreak on the asset(s) and any associated business operations to which the report relates or the Australian economy more broadly is (unless otherwise specifically stated in the Report) unsupported by specific and reliable data and information and must not be relied on.

To the maximum extent permitted by law, Urbis (its officers, employees and agents) expressly disclaim all liability and responsibility, whether direct or indirect, to any person (including the Instructing Party) in respect of any loss suffered or incurred as a result of the COVID-19 Outbreak materially impacting the Report Content, but only to the extent that such impact is not reflected in the data and information used to support the Report Content.

This report is dated **4/12/2023** and incorporates information and events up to that date only and excludes any information arising, or event occurring, after that date which may affect the validity of Urbis Pty Ltd's (Urbis) opinion in this report. Urbis prepared this report on the instructions, and for the benefit only, of **Goldblaze Nominees** (Instructing Party) for the purpose of an **Economic Benefit Assessment** (Purpose) and not for any other purpose or use. Urbis expressly disclaims any liability to the Instructing Party who relies or purports to rely on this report for any purpose other than the Purpose and to any party other than the Instructing Party who relies or purports to rely on this report for any purpose whatsoever (including the Purpose).

In preparing this report, Urbis was required to make judgements which may be affected by unforeseen future events including wars, civil unrest, economic disruption, financial market disruption, business cycles, industrial disputes, labour difficulties, political action and changes of government or law, the likelihood and effects of which are not capable of precise assessment.

All surveys, forecasts, projections and recommendations contained in or made in relation to or associated with this report are made in good faith and on the basis of information supplied to Urbis at the date of this report. Achievement of the projections and budgets set out in this report will depend, among other things, on the actions of others over which Urbis has no control. Urbis has made all reasonable inquiries that it believes is necessary in preparing this report but it cannot be certain that all information material to the preparation of this report has been provided to it as there may be information that is not publicly available at the time of its inquiry.

In preparing this report, Urbis may rely on or refer to documents in a language other than English which Urbis will procure the translation of into English. Urbis is not responsible for the accuracy or completeness of such translations and to the extent that the inaccurate or incomplete translation of any document results in any statement or opinion made in this report being inaccurate or incomplete, Urbis expressly disclaims any liability for that inaccuracy or incompleteness.

This report has been prepared with due care and diligence by Urbis and the statements and opinions given by Urbis in this report are given in good faith and in the belief on reasonable grounds that such statements and opinions are correct and not misleading bearing in mind the necessary limitations noted in the previous paragraphs. Further, no responsibility is accepted by Urbis or any of its officers or employees for any errors, including errors in data which is either supplied by the Instructing Party, supplied by a third party to Urbis, or which Urbis is required to estimate, or omissions howsoever arising in the preparation of this report, provided that this will not absolve Urbis from liability arising from an opinion expressed recklessly or in bad faith.

#### TOWN OF VICTORIA PARK Urbis staff respensible: If 05/t01\$2029001t were:

Director	David Cresp
Consultant	Katherine Rayner
Research Analyst	Peter Youssef

Project code	P0049973
Report number	v1

Urbis acknowledges the important contribution that Aboriginal and Torres Strait Islander people make in creating a strong and vibrant Australian society.

We acknowledge, in each of our offices, the Traditional Owners on whose land we stand.

© Urbis Pty Ltd

ABN 50 105 256 228

All Rights Reserved. No material may be reproduced without prior permission.

You must read the important disclaimer appearing within the body of this report.

